

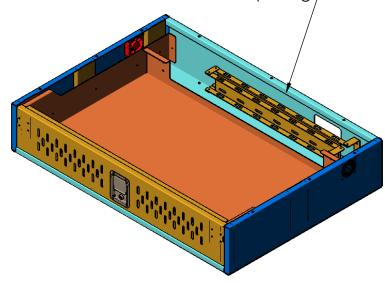


- Assembly Instructions:
   Order 2X 12 V Fans, Part# 210-0015
- Install 2X Fans with filter.
- Run extension cable from fans till opening on cabinet back.

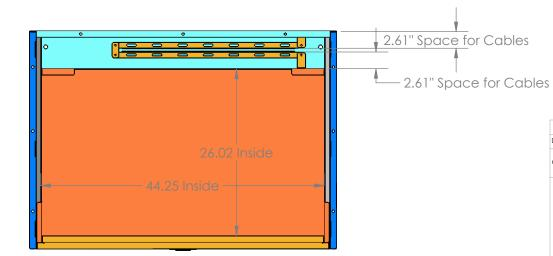
  Drill 4x 1/8" Holes on Cabinet Base Lip.

  Use cable cover and ziptie to conseal.

  Leave 2 feet of cable from hole opening.

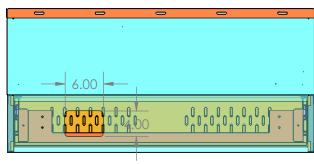


**Bottom Dwr Closed View** 



**Bottom Dwr Closed Top View** 





DRAWN	NAME JVYAS	DATE 16FEB12	DeR	ELECTRONICS C	DANDR- REV2 APRIL 1,2	7 (1 (0) 7 (	A
CHECKED			File: 934-0516A	CHIVE\934-Files\934-0516 une 30, 2017 3:31:00 PM	6A Independence M	Aissouri Custor	m Cabin
THE INFORMATION CONTAINED WITHIN THIS DRAWING IS PROPRIETARY AND CONFIDENTIAL. AND IS THE SOLE PROPERTY OF DandR ELECTRONICS CO, LTD. IT MAY NOT BE REPRODUCED AT WHOLE OR IN PART WITHOUT THE WRITTEN PERMISSION OF DandR ELECTRONICS CO, LTD.			Dual Drawer Electronic Storage Cabinet  MFG. NO. 934-0516A  CATALOG. NO.				
			USED ON:			SHEET 1	OF 1
FINISH MIDNI	GHT BLAC	K WRINKLE	MATERIAL 0.0	090" ALUMINUM		REV.	)